

# TOURISM IN ICELAND IN FIGURES

# - Summer 2023

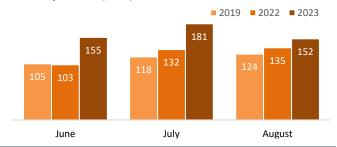
#### International visitors through Keflavik Airport

Visitors in summer 2023 (June-August) 1

	% of	% change*from		
	departures	departures Number		2019
Total		790,114	21%	17%
Top 10 countries*				
USA	37.9%	299,741	46%	59%
Germany	7.7%	60,470	-4%	6%
Poland	6.6%	52,352	83%	84%
France	5.1%	39,980	-2%	1%
UK	4.4%	35,110	3%	5%
Italy	4.0%	31,932	-5%	47%
Spain	3.5%	27,643	38%	14%
Canada	3.0%	23,892	9%	-17%
Denmark	2.3%	18,168	-28%	3%
Netherlands	2.1%	16,429	-3%	6%

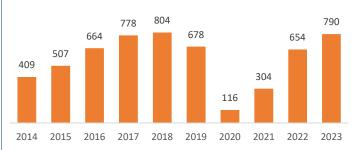
<sup>\*</sup>Top ten countries 76.6%.

#### Visitors by month ('000) 1

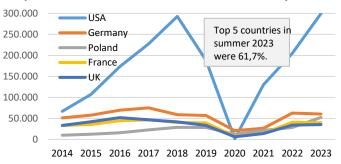


### International visitors to Iceland in summer 2013-2022

## Number ('000) of foreign visitors in summer 1



#### Top five countries summer 2023 – trends last ten years<sup>1</sup>



#### Main purpose of visit and length of stay

#### Purpose of visit in summer 2023 2

	Number*	% of visitors
Holiday	749,818	94.9%
Visit friends/relatives	15,021	1.9%
Business related	11,062	1.4%
Health related, education etc.	6,321	0.8%
Visit without an overnight stay	7,901	1.0%

<sup>\*</sup>Calculation based on visitor statistics at Keflavik airport.

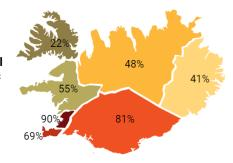
#### Length of stay in Iceland in summer 2023<sup>2</sup>

	Number	% change * from	
	of nights	2022	2019
Average length of stay	8,6	-6.0%	2.3%
USA	6,9	-2.8%	16.9%
Germany	10,9	-1.8%	3.8%
Poland	7,6	-33.3%	-8.4%
France	10,9	4.8%	4.8%
UK	6,3	-13.7%	-7.4%
Italy	9,4	-1.1%	8.0%
Spain	9,5	-3.1%	-1.0%
Canada	7,8	4.0%	14.7%
Denmark	7,9	1.3%	6.8%
Netherlands	8,8	-8.3%	-9.3%

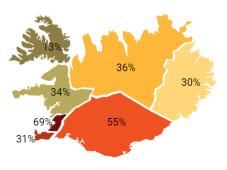
<sup>\*</sup> Comparisons of the period June-August 2023/2022 and 2023/2019.

#### Visits by region

To what regions did visitors travel in summer 2023<sup>2</sup>



In which regions did visitors overnight in summer 2023<sup>2</sup>



<sup>\*\*</sup>Comparisons of the period June-August 2023/2022 and 2023/2019.

#### Overnight stays in hotels

#### Overnight stays in hotels June-August 2023\*3

	% of guest	Number	% chang	ge from
	nights	2023	2022	2019
Total	_	1,706,957	1%	18%
Domestic	17.2%	292,785	-3%	152%
International	82.8%	1,414,172	2%	6%
-USA	30.5%	520,100	12%	22%
-Germany	8.8%	149,894	-19%	-2%
-UK	5.4%	92,189	-18%	1%
-France	3.7%	63,762	-15%	-2%
-Italy	3.5%	59,869	-11%	33%

#### Available rooms in hotels and occupancy rates

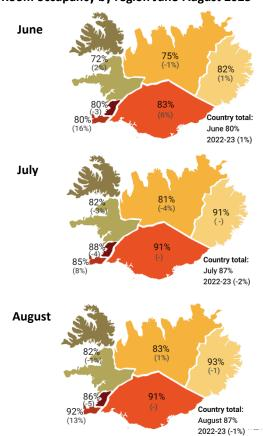
#### Available rooms in hotels June-August 2023\*3

	Iceland-total			Capital region		
•	Number	% change from		Number	ber % change from	
	2023	2022	2019	2023	2022	2019
June	11,727	2%	6%	5,417	-	4%
July	11,684	1%	6%	5,415	-	3%
August	11,701	1%	5%	5,462	1%	2%

### Occupancy rates in hotels June-August 2023\*3

	Iceland-total			Capital region		
	Occupancy	% change from		Occupancy	% change from	
	2023	2022	2019	2023	2022	2019
June	79.5%	1%	11%	80.0%	-3%	3%
July	86.9%	-2%	8%	87.5%	-4%	9%
August	87.4%	-1%	6%	86.0%	-5%	1%

# Room occupancy by region June-August 2023\*\*3

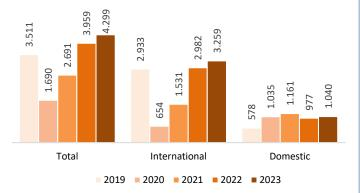


#### Overnight stays in registered accommodation

### Overnight stays in registered accommodation (Jun-Aug) 2023\*3

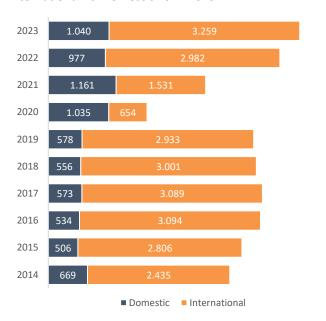
	% of	% change from		
	guest nights Number		2022	2019
Total		4,299,423	9%	23%
Hotels	39.7%	1,706,957	1%	18%
Guesthouses	14.0%	602,535	4%	6%
Other	46.3%	1,989,931	18%	33%

# Overnight stays ('000) in registered accommodation June-August 2019-2023<sup>3</sup>



#### Overnight stays over a ten years period

# Overnight stays ('000) in registered accommodation; International vs. Domestic 2014-2023<sup>3</sup>



#### **Sources**

<sup>1</sup>Icelandic Tourist Board and Isavia: Departure statistics at Keflavik airport 2014-2023. The counting of passengers is done manually before they enter the departure area and the limitations of methodology needs to be kept in mind when viewing the statistics. From October 2019, the counting is based on a sampling method.

 $^2\mbox{The}$  Icelandic Tourist Board: Border Survey conducted by the Icelandic Tourist Board at Keflavik Airport.

<sup>3</sup>Statistics Iceland: Accommodation statistics 2014-2023. Overnight stays in registered accommodation refer to stays with operators registered in Statistics Icelands's database. Estimated figures for 2023.

