

TOURISM IN ICELAND IN FIGURES

- October 2023

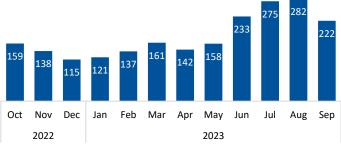
International visitors through Keflavik airport

International departures October 2022 - September 2023¹

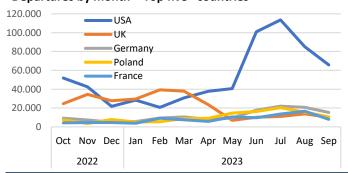
	•		% change for the
	% of		past 12
	departures	Number	monthts*
Total number		2,143,023	40.2%
Top ten countries (73.1% of to	tal)		
USA	29.9%	640,008	60.0%
UK	12.6%	269,668	52.8%
Germany	6.5%	140,142	7.1%
Poland	5.8%	125,149	50.9%
France	4.6%	98,210	8.2%
Italy	3.5%	74,694	21.8%
Spain	2.9%	61,998	25.8%
Denmark	2.5%	53,735	-6.0%
Canada	2.5%	53,438	35.6%
Netherlands	2.3%	49,727	-1.7%

^{*}Comparison of the periods October-September 2021-22/2022-23.

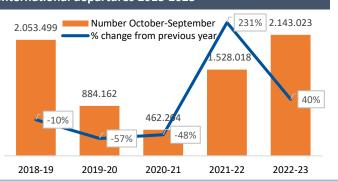
Departures ('000) by month¹



Departures by month - Top five* countries1



International departures 2018-20231



Main purpose of visit to Iceland and length of stay

Purpose of visit October 2022 - September 2023²

	% of	
	visitors	Number*
Holiday	93.8%	2,010,156
Visit friends/relatives	2.2%	47,147
Business	2.0%	42,860
Health related, educational etc.	1.1%	23,573
Other	0.9%	19,287

^{*}Calculation based on visitor statistics at Keflavik airport.

Length of stay October 2022 - September 2023²

	Number	% change for the
	of nights	past 12 months*
Average length of stay	7,5	-5.3%
USA	6,4	-5.9%
UK	5,0	-9.1%
Germany	9,5	-3.1%
Poland	6,5	-21.7%
France	9,5	6.8%
Italy	7,9	-7.1%
Spain	8,8	1.2%
Denmark	6,6	-2.9%
Canada	7,2	-4.0%
Netherlands	7,8	-9.3%

^{*} Comparison of the periods October-September 2021-22/2022-23.

Average length of stay by month (nights)²



Regions visited and overnight stays²

Which region did foreign guests visit
October'22-September '231 47% 29%

In which region did foreign guests stay overnight
October'22-September'231 26% 723 48%

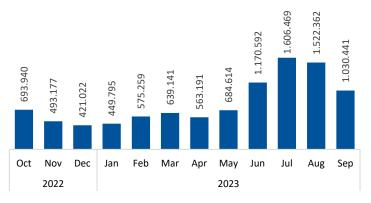
Overnight stays

Overnight stays in registered accommodation (Oct'22-Sept'233)

% of		% change
guest		from the past
nights	Number	12 months*
	9,850,003	21.6%
53.4%	5,255,963	20.2%
13.2%	1,301,185	14.5%
33.4%	3,292,855	27.2%
	guest nights 53.4% 13.2%	guest nights Number 9,850,003 53.4% 5,255,963 13.2% 1,301,185

^{*}Comparison of the periods October-September 2021/22 - 2022/23.

Overnight stays* in registered accommodation by month³



^{*}Overnight stays of Icelanders and international visitors in registered accommodation.

Overnight stays in hotels October 2022 - September 2023³

			% change from
	% af hotel		the past 12
	guest nights	Number	months *
Total guest nights**		5,255,963	20.2%
USA	26.8%	1,407,698	28.2%
Iceland	18.3%	960,342	5.9%
UK	14.0%	737,388	32.9%
Germany	7.4%	388,660	-1.4%
France	3.7%	192,999	2.6%

^{*}Comparison of the periods October-September 2021/22 - 2022/23.

Room occupancy in hotels (October 2022 – September 2023³)

	Total		Capital region	
•	% change from			% change from
	Room	previous	Room	previous
	occupancy	year	occupancy	year
Oct'22	73.0%	18.1%	84.3%	16.9%
Nov'22	58.4%	31.2%	76.3%	31.1%
Dec'22	50.8%	45.6%	70.8%	53.2%
Jan'23	52.2%	83.2%	71.0%	94.5%
Feb'23	65.9%	29.2%	79.9%	19.1%
Mar'23	65.8%	19.4%	78.7%	15.7%
Apr'23	58.3%	16.4%	66.1%	12.2%
May'23	65.9%	23.6%	70.2%	12.3%
Jun'23	79.3%	1.0%	80.0%	-2.9%
Jul'23	86.9%	-1.8%	87.5%	-3.5%
Augʻ23	86.2%	-2.7%	84.3%	-6.6%
Sep'23	82.4%	5.2%	83.0%	-1.5%

Room occupancy in hotels by region³ September 2023 August 2023 82% 83% 84% Country-total: Aug 86% 2022/23 (-3%) Country-total: Sep 82% 88% 85% 2022/23(5%) July 2023 June 2023 88% Country-total: Jun 79% Country-total: 85% Jul 87% 2022/23 (-2%) 2022/23 (1%) May 2023 April 2023 35% 40% 38% 70% 68% 61% Country-total: Country-total: 61% May 66% 2022/23 (24%) Apr 58% 2022/23(16%) February 2023 March 2023 36% 33% 40% 35% 80% 66% Country-total: Country-total: Mar 66% 2022/23 (19%) 58% Feb 66% 2022/23(29.%) December 2022 January 2023 18% 12% Country-total: Country-total: Dec 51% 2021/22 (46%) Jan 52% 2022/23 (83%) November 2022 October 2022 24% 21% 84% Country-total Country-total:

Sources

¹Icelandic Tourist Board and Isavia: Departure statistics at Keflavik Airport. The counting of passengers is done manually before they enter the departure area and the limitations of the methodology needs to be kept in mind when viewing the statistics. Until September 2019 the counting covered all passengers going through the security check. From October 2019, the counting is based on a sampling method.

689

Nov 58% 2021/22 (31%)

²Icelandic Tourist Board: Border Survey conducted by the Icelandic Tourist Board and Statistics Iceland at Keflavik Airport 2021-2023.

³Statistics Iceland: Accommodation statistics 2021-2023. Guest nights in registered accommodation refer to overnight stays with operators registered in Statistics Icelands's database. Estimated figures for 2023.



Oct 73% 2021/22 (18%)

^{**}Non-registered overnight stays were 1,826,800.

^{**5} largest nationalities accounted for 70.2% of total guest nights in hotels.