

TOURISM IN ICELAND IN FIGURES – September 2022

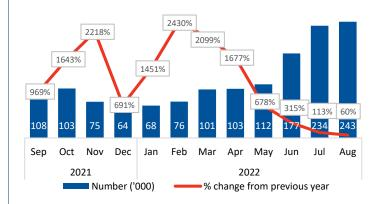
International visitors through Keflavík Airport

International departures in the period Sept. '21- August '22¹

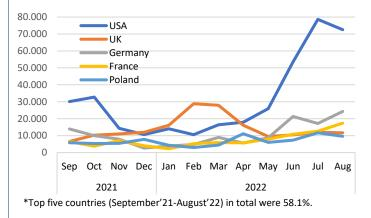
			% change
			from the
	% of		past 12
	departures	Number	months*
Total number		1,464,242	302.3%
Top ten countries**			
USA	25.8%	377,315	169.4%
UK	11.8%	172,453	968.2%
Germany	8.8%	129,201	298.0%
France	6.1%	89,386	442.1%
Poland	5.6%	81,705	133.9%
Italy	4.2%	61,662	348.5%
Denmark	3.8%	56,301	405.7%
Netherlands	3.2%	47,391	689.6%
Spain	3.1%	45,315	435.6%
Canada	2.3%	34,138	1510.3%

*Comparison of the periods September-August 2020-21/2021-22. **Top ten countries were 74.8%.

Departures by month¹



Departures by month – Top five* countries¹



Main purpose of visit to Iceland and length of stay

Purpose of visit September 2021 – August 2022²

		% of
	Number*	visitors
Holiday	1,322,211	90.3%
Visit friends/relatives	57,105	3.9%
Business related	42,463	2.9%
Health-related, education etc.	20,499	1.4%
Temporary work	13,178	0.9%
Visit without an overnight stay	8,785	0.6%

*Calculation based on visitor statistics at Keflavik Airport.

Length of stay in Iceland September 2021 – August 2022²

		% change
		% change
		from the
	Number of	past 12
	nights	months*
Average length of stay	7,7	-15.4%
USA	6,9	-14.8%
UK	5,5	-29.5%
Germany	10,1	-8.2%
France	9,0	-10.9%
Poland	8,4	1.2%
Italy	8.4	-22.9%
Denmark	7,0	-29.3%
Netherlands	8,5	-23.4%
Spain	8,8	-20.0%
Canada	7,4	21.3%

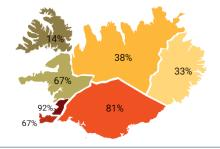
*Comparison of the periods September-August 2020-21/2021-22.

Average length (nights) of stay by month Sept. '21-Aug'22²

	3,9 🗧	7,5 🗧 (5,5 🛉 !	5,9	7,3	5,6 🗐 (5,1	7,0 🗧 🤅	5,9 🛉	7,7 -	9,0 8	8,9
Sep	Oct	Nov	Dec	Jan	Feb	Mar	Apr	May	Jun	Jul	Aug	
	20	21					20	22				

International visitors by region

Which regions were visited September 2021 - August 2022²



Overnight stays

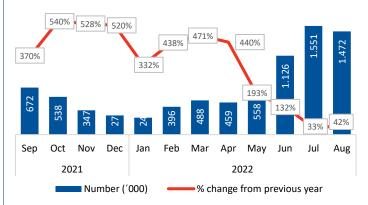
Overnight stays in registered accommodation (Sept.'21-Aug.'22³)

	% of		% change
	guest		from the past
	nights	Number	12 months*
Total guest nights**		8,121,404	131.5%
Hotels	52.3%	4,244,836	197.0%
Guesthouses	14.8%	1,205,564	112.7%
Other accommodation	32.9%	2.671.004	76.7%

*Comparisons of the periods September-August 2020/21 - 2021/22.

**Non-registered stays are not included.

Overnight stays* in registered accommodation by month³



*Overnight stays of Icelanders and international visitors in registered accommodation.

Overnight stayes in hotels September 2021 – August 2022³

			% change from
	% af hotel		the past 12
	guest nights	Number	months *
Total guest nights**		4,244,836	197.0%
USA	24.6%	1,045,383	199.5%
Iceland	21.4%	908,541	43.0%
UK	12.7%	538,574	939.1%
Germany	9.2%	389,021	326.0%
France	4.3%	182,278	379.9%

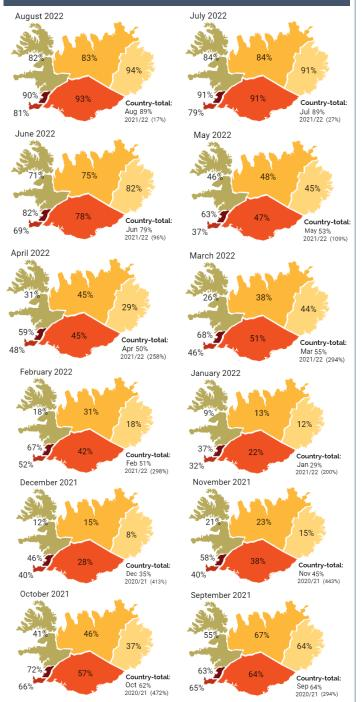
*Comparison of September-August 2020/21 - 2021/22.

**5 largest nationalities accounted for 72.2% of total guest nights in hotels.

Room occupancy in hotels (September 2021 – August 2022³)

	Tot	al	Capital region		
		% change		% change	
		from		from	
	Room	previous	Room	previous	
	occupancy	year	occupancy	year	
Sep'21	63.5%	294.4%	63.3%	358.7%	
Oct'21	61.8%	472.2%	72.1%	606.9%	
Nov'21	44.5%	442.7%	58.2%	601.2%	
Dec'21	34.9%	413.2%	46.2%	500.0%	
Jan'22	28.5%	200.0%	36.5%	288.3%	
Feb'22	51.0%	298.4%	67.1%	515.6%	
Mar'22	55.1%	293.6%	68.0%	341.6%	
Apr'22	50.1%	257.9%	58.9%	287.5%	
May'22	53.3%	109.0%	62.5%	101.6%	
Jun'22	78.5%	96.3%	82.4%	83.9%	
Jul'22	88.5%	27.2%	90.7%	33.8%	
Augʻ22	88.6%	17.4%	90.3%	18.5%	

Room occupancy in hotels by region³



Sources

¹Icelandic Tourist Board and Isavia: Departure statistics at Keflavik Airport. The counting of passengers is done manually before they enter the departure area and the limitations of the methodology needs to be kept in mind when viewing the statistics. The counting covers all passengers going through the security check. From October 2019, the counting is based on a sampling method.

²Icelandic Tourist Board: Border Survey conducted by the Icelandic Tourist Board and Statistics Iceland at Keflavik Airport. Due to Covid the survey was not active April-June 2020 and September 2020 - May 2021.

³Statistics Iceland: Accommodation statistics 2020-2022. Guest nights in registered accommodation refer to overnight stays with operators registered in Statistics Icelands's database. Estimated figures for 2022.

