

TOURISM IN ICELAND IN FIGURES – March 2022

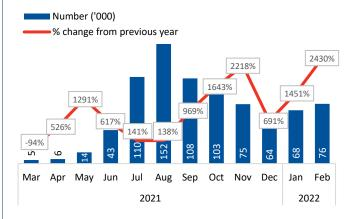
International visitors through Keflavík Airport

International departures in the period March'21-'February'22¹

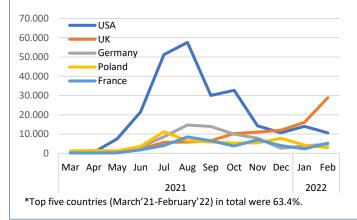
			% change from the
	% of departures	Number	past 12 months*
Total number		823,930	255.2%
Top ten countries**			
USA	30.4%	250,846	1324.9%
UK	12.0%	98,963	218.6%
Germany	8.7%	71,873	144.4%
Poland	6.9%	57,193	107.2%
France	5.3%	43,961	236.0%
Italy	3.9%	32,367	197.5%
Denmark	3.3%	27,157	39.8%
Spain	2.7%	22,411	234.0%
Netherlands	2.7%	22,397	175.4%
Baltic states	2.0%	16,657	57.5%

*Comparison of the periods March-February 2020-21/2021-22. **Top ten countries were 78.1%.

Departures by month¹



Departures by month – Top five* countries¹



Main purpose of visit to Iceland and length of stay

Purpose of visit March 2021 – February 2022²

		% of
	Number*	visitors
Holiday	739,065	89.7%
Visit friends/relatives	38,725	4.7%
Health-related, education etc.	12,359	1.5%
Business-related	18,126	2.2%
Temporary work	9,887	1.2%
Visit without an overnight stay	5,768	0.7%

*Calculation based on visitor statistics at Keflavik Airport.

Length of stay in Iceland March 2021 – February 2022²

		% change
		from the
	Number of	past 12
	nights	months*
Average length of stay	7,9	-13.2%
USA	7,5	11.9%
UK	5,3	-5.4%
Germany	9,8	-16.2%
Poland	7,2	-17.2%
France	8,7	-21.6%
Italy	9,0	-15.1%
Denmark	7,6	-11.6%
Spain	9,3	-4.1%
Netherlands	8,3	-26.6%
Baltic states	8,8	-10.2%

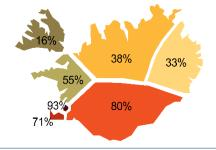
*Comparison of the periods March-February 2020-21/2021-22.

Average length (nights) of stay by month June'21-Feb.'22²

			<u> </u>	9,2 🗧	9,0 🗧 9	9,1 🗧 9	9,1 🗧	8,8 🖌 (6,5 🛉 !	5,9 🗧	7,3 7	7,9
Mar	Apr	May	Jun	Jul	Aug	Sep	Oct	Nov	Dec	Jan	Feb	
2021				20)22							

International visitors by region

Which regions were visited June 2021 – February 2022²



Overnight stays

Overnight stays in registered accommodation (March'21-Feb.'22³)

	% of		% change
	guest		from the past
	nights	Number	12 months*
Total guest nights**		5,591,210	119.9%
Hotels	50.4%	2,819,686	201.8%
Guesthouses	15.2%	851,030	88.4%
Other accommodation	34.3%	1.920.494	66.0%

*Comparisons of the periods March-February 2020/21 - 2021/22.

**Non-registered stays are not included.

Overnight stays* in registered accommodation by month³



*Overnight stays of Icelanders and international visitors in registered accommodation.

Overnight stayes in hotels March 2021 – February 2022³

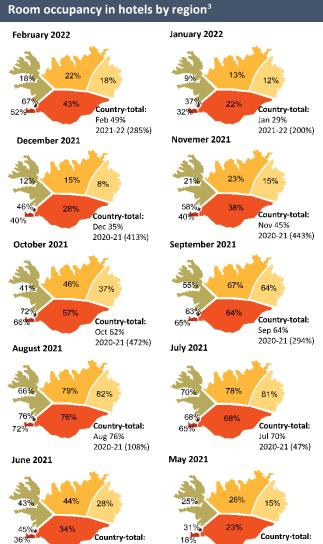
			% change from
	% af hotel		the past 12
	guest nights	Number	months *
Total guest nights**		2,819,686	201.8%
Iceland	30,4%	858,037	62.1%
USA	25,2%	711,452	1016.1%
UK	11,6%	327,241	441.3%
Germany	7,4%	209,444	194.7%
France	3,5%	99,367	272.6%

*Comparison of March-February 2020/21 - 2021/22.

**5 largest nationalities accounted for 78.1% of total guest nights in hotels.

Room occupancy in hotels (March 2021 – February 2022³)

	Tot	al	Capital region		
		% change		% change	
		from		from	
	Room	previous	Room	previous	
	occupancy	year	occupancy	year	
Mar'21	14.0%	-53.6%	15.4%	-59.7%	
Apr'21	14.0%	288.9%	15.2%	406.7%	
May'21	25.5%	183.3%	31.0%	496.2%	
Jun'21	40.0%	92.8%	44.8%	273.3%	
Jul'21	69.6%	46.5%	67.8%	96.0%	
Augʻ21	75.5%	108.0%	76.2%	166.4%	
Sep'21	63.5%	294.4%	63.3%	358.7%	
Oct'21	61.8%	472.2%	72.1%	606.9%	
Nov'21	44.5%	442.7%	58.2%	601.2%	
Dec'21	34.9%	413.2%	46.2%	500.0%	
Jan'22	28.5%	200.0%	36.5%	288.3%	
Feb'22	49.3%	285.2%	67.1%	515.6%	



Sources

36%

Apríl 2021

11%

159

16%

12%

¹Icelandic Tourist Board and Isavia: Departure statistics at Keflavik Airport. The counting of passengers is done manually before they enter the departure area and the limitations of the methodology needs to be kept in mind when viewing the statistics. The counting covers all passengers going through the security check. From October 2019, the counting is based on a sampling method.

18%

March 2021

14%

15%

10%

23%

10%

May 26% 2020-21 (183%)

6%

Country-total:

2020-21 (-54%)

Mar 14%

Jun 40%

5%

Apr 14% 2020-21 (289%)

2020-21 (92%)

Country-total:

²Icelandic Tourist Board: Border Survey conducted by the Icelandic Tourist Board and Statistics Iceland at Keflavik Airport. Due to Covid the survey was not active April-June 2020 and September 2020 - May 2021.

³Statistics Iceland: Accommodation statistics 2020-2022. Guest nights in registered accommodation refer to overnight stays with operators registered in Statistics Icelands's database. Estimated figures for 2021 and 2022

