

TOURISM IN ICELAND IN FIGURES

- February 2022

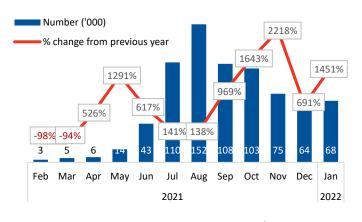
International visitors through Keflavík Airport

International departures in the period February'21-'January'221

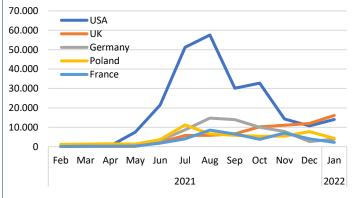
			% change
			from the
	% of		past 12
	departures	Number	months*
Total number		751,096	107.5%
Top ten countries**			
USA	32.0%	240,375	587.2%
UK	9.3%	70,176	-2.1%
Germany	9.0%	67,304	79.3%
Poland	7.4%	55,400	88.1%
France	5.2%	38,776	72.3%
Italy	4.2%	31,527	137.9%
Denmark	3.4%	25,291	17.0%
Spain	2.8%	20,692	125.2%
Netherlands	2.6%	19,536	82.8%
Baltic states	2.2%	16,475	12.2%

^{*}Comparison of the periods February-January 2020-21/2021-22.

Departures by month¹



Departures by month – Top five* countries1



^{*}Top five countries (February'21-January'22) in total were 62.8%.

Main purpose of visit to Iceland and length of stay

Purpose of visit February 2021 – January 2022²

		% of
	Number*	visitors
Holiday	672,231	89.5%
Visit friends/relatives	36,053	4.8%
Health-related, education etc.	12,018	1.6%
Business-related	17,275	2.3%
Temporary work	8,262	1.1%
Visit without an overnight stay	5,258	0.7%

^{*}Calculation based on visitor statistics at Keflavik Airport.

Length of stay in Iceland February 2021 - January 2022²

		% change
		from the
	Number of	past 12
	nights	months*
Average length of stay	8,1	6.6%
USA	7,6	33.3%
UK	5,6	14.3%
Germany	10,1	-1.9%
Poland	7,2	-11.1%
France	9,1	1.1%
Italy	9,0	-10.0%
Denmark	7,7	-7.2%
Spain	9,6	12.9%
Netherlands	8,6	-11.3%
Baltic states	8,8	7.3%

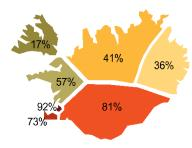
^{*}Comparison of the periods February-January 2020-21/2021-22.

Average length (nights) of stay by month June'21-Jan.'222



International visitors by region

Which regions were visited June 2021-January 2022²



^{**}Top ten countries were 78%.

Overnight stays

Overnight stays in registered accommodation (Feb'21-Jan'223)

	% of		% change
	guest		from the past
	nights	Number	12 months*
Total guest nights**		5,283,895	80.1%
Hotels	49.0%	2,590,386	111.1%
Guesthouses	15.6%	825,466	67.7%
Other accommodation	35.4%	1,868,043	53.8%

^{*}Comparisons of the periods February-January 2020/21 - 2021/22.

Overnight stays* in registered accommodation by month³



^{*}Overnight stays of Icelanders and international visitors in registered accommodation.

Overnight stayes in hotels February 2021 – January 2022³

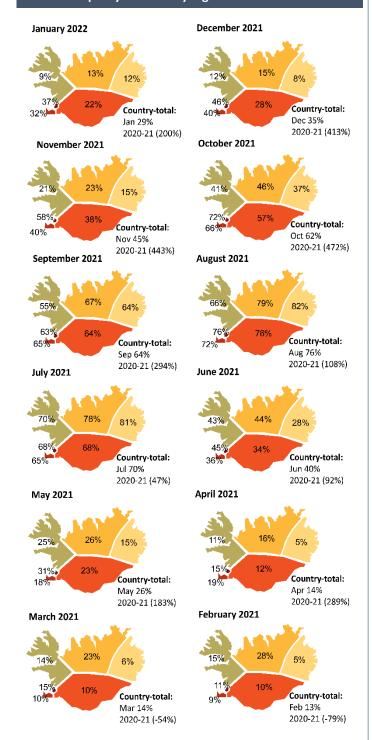
			% change from
	% af hotel		the past 12
	guest nights	Number	months *
Total guest nights**		2,590,386	111.1%
Iceland	31.8%	823,563	57.2%
USA	25.8%	667,556	420.8%
UK	9.5%	245,462	57.7%
Germany	7.5%	193,845	106.7%
France	3.3%	85,879	94.2%

^{*}Comparison of Feb.-Jan. 2020/21 - 2021/22.

Room occupancy in hotels (Feb. 2021 - Jan. 2022³)

	Tot	Total		Capital region	
		% change		% change	
		from		from	
	Room	previous	Room	previous	
	occupancy	year	occupancy	year	
Feb'21	12.8%	-78.8%	10.9%	-86.3%	
Mar'21	14.0%	-53.6%	15.4%	-59.7%	
Apr'21	14.0%	288.9%	15.2%	406.7%	
May'21	25.5%	183.3%	31.0%	496.2%	
Jun'21	40.0%	92.8%	44.8%	273.3%	
Jul'21	69.6%	46.5%	67.8%	96.0%	
Aug'21	75.5%	108.0%	76.2%	166.4%	
Sep'21	63.5%	294.4%	63.3%	358.7%	
Oct'21	61.8%	472.2%	72.1%	606.9%	
Nov'21	44.5%	442.7%	58.2%	601.2%	
Dec'21	34.9%	413.2%	46.2%	500.0%	
Jan'22	28.5%	200.0%	36.5%	288.3%	

Room occupacny in hotels by region³



Sources

¹Icelandic Tourist Board and Isavia: Departure statistics at Keflavik Airport. The counting of passengers is done manually before they enter the departure area and the limitations of the methodology needs to be kept in mind when viewing the statistics. The counting covers all passengers going through the security check. From October 2019, the counting is based on a sampling method.

²Icelandic Tourist Board: Border Survey conducted by the Icelandic Tourist Board and Statistics Iceland at Keflavik Airport. Due to Covid the survey was not active April-June 2020 and September 2020 - May 2021.

³The NPS scores indicates the ratio between participants likely to recommend Iceland (as a destination) and those, not likely to do so.

⁴Statistics Iceland: Accommodation statistics 2019-2022. Guest nights in registered accommodation refer to overnight stays with operators registered in Statistics Icelands's database. Estimated figures for 2021 and 2022.



^{**}Non-registered stays are not included.