

TOURISM IN ICELAND IN FIGURES

- April 2022

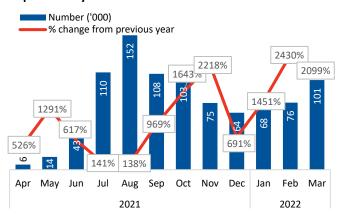
International visitors through Keflavík Airport

International departures in the period April '21-March '221

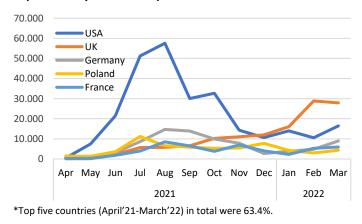
			% change from the
	% of departures	Number	past 12 months*
Total number	departures	920,502	487.5%
Top ten countries**		•	
USA	29.0%	267,043	8258.2%
UK	13.8%	126,730	1424.8%
Germany	8.7%	80,213	215.9%
Poland	6.5%	60,279	152.1%
France	5.4%	49,707	440.7%
Italy	3.8%	35,157	267.4%
Denmark	3.2%	29,683	66.3%
Spain	2.7%	25,188	406.5%
Netherlands	2.7%	25,026	260.6%
Baltic states	1.9%	17,736	236.2%

^{*}Comparison of the periods April- March 2020-21/2021-22.

Departures by month¹



Departures by month - Top five* countries1



Main purpose of visit to Iceland and length of stay

Purpose of visit April 2021 - March 2022²

		% of
	Number*	visitors
Holiday	828,452	90.0%
Visit friends/relatives	41,423	4.5%
Health-related, education etc.	13,808	1.5%
Business-related	20,251	2.2%
Temporary work	11,046	1.2%
Visit without an overnight stay	5,523	0.6%

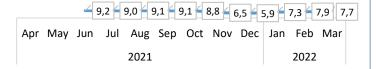
^{*}Calculation based on visitor statistics at Keflavik Airport.

Length of stay in Iceland April 2021 - March 2022²

		% change from the
	Number of	past 12
	nights	months*
Average length of stay	7,7	-31.9%
USA	7,5	-
UK	5,2	-5.4%
Germany	9,7	-24.2%
Poland	7,1	-28.3%
France	8,5	-33.6%
Italy	8.8	-24.1%
Denmark	7,4	-18.7%
Spain	9,0	-18.2%
Netherlands	8,1	-33.6%
Baltic states	8,7	-1.1%

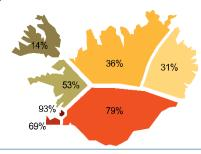
^{*}Comparison of the periods April-March 2020-21/2021-22.

Average length (nights) of stay by month June'21-March'222



International visitors by region

Which regions were visited June 2021 - March 2022²



^{**}Top ten countries were 77.9%.

Overnight stays

Overnight stays in registered accommodation (April'21-March'223)

	% of		% change
	guest		from the past
	nights	Number	12 months*
Total guest nights**		5,981,159	151.3%
Hotels	51.8%	3,095,574	282.5%
Guesthouses	15.0%	899,640	109.3%
Other accommodation	33.2%	1,985,945	74.1%

^{*}Comparisons of the periods April-March 2020/21 - 2021/22.

Overnight stays* in registered accommodation by month³



^{*}Overnight stays of Icelanders and international visitors in registered accommodation.

Overnight stayes in hotels April 2021 - March 2022³

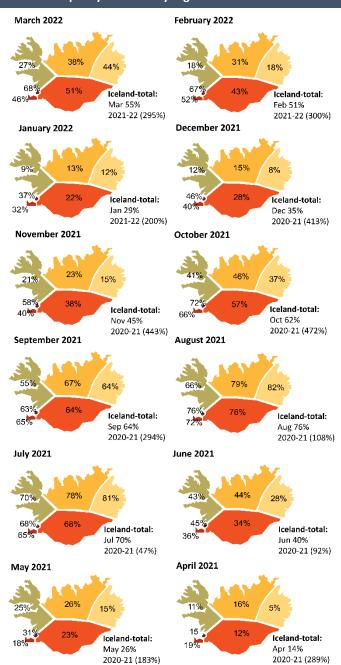
			% change from
	% af hotel		the past 12
	guest nights	Number	months *
Total guest nights**		3,095,574	282.5%
Iceland	28.7%	886,957	61.3%
USA	25.2%	779,489	2787.2%
UK	12.8%	397,745	2047.5%
Germany	7.5%	233,187	310.9%
France	3.7%	113,716	562.4%

^{*}Comparison of April-March 2020/21 - 2021/22.

Room occupancy in hotels (April 2021 – March 2022³)

	Total		Capital region	
		% change		% change
		from		from
	Room	previous	Room	previous
	occupancy	year	occupancy	year
Apr'21	14.0%	288.9%	15.2%	406.7%
May'21	25.5%	183.3%	31.0%	496.2%
Jun'21	40.0%	92.8%	44.8%	273.3%
Jul'21	69.6%	46.5%	67.8%	96.0%
Aug'21	75.5%	108.0%	76.2%	166.4%
Sep'21	63.5%	294.4%	63.3%	358.7%
Oct'21	61.8%	472.2%	72.1%	606.9%
Nov'21	44.5%	442.7%	58.2%	601.2%
Dec'21	34.9%	413.2%	46.2%	500.0%
Jan'22	28.5%	200.0%	36.5%	288.3%
Feb'22	51.2%	300.0%	67.1%	515.6%
Mar'22	55.3%	295.0%	67.9%	340.9%

Room occupancy in hotels by region³



Sources

¹Icelandic Tourist Board and Isavia: Departure statistics at Keflavik Airport. The counting of passengers is done manually before they enter the departure area and the limitations of the methodology needs to be kept in mind when viewing the statistics. The counting covers all passengers going through the security check. From October 2019, the counting is based on a sampling method.

²Icelandic Tourist Board: Border Survey conducted by the Icelandic Tourist Board and Statistics Iceland at Keflavik Airport. Due to Covid the survey was not active April-June 2020 and September 2020 - May 2021.

³Statistics Iceland: Accommodation statistics 2020-2022. Guest nights in registered accommodation refer to overnight stays with operators registered in Statistics Icelands's database. Estimated figures for 2021 and 2022.



^{**}Non-registered stays are not included.

^{**5} largest nationalities accounted for 77.9% of total guest nights in hotels.